PROJECT

DATE

NOTES

**QUICK SHIP** 

# Cleanroom EL-R Amber Troffers-QS

2x2 and 2x4 Amber/White LED Recessed Luminaires

- **ETL Listed for Wet Locations**
- IP55 Rated

- Robotically seam welded housing
- Narrow spectrum non filtered 590nm true Amber LEDs
- White/Amber separately controlled circuits
- Recessed housing suitable for Tbar Grid and Hardlid Installations
- BAA Compliant & Made in the USA by a Family Owned US Corporation
- 5 Day Quick Ship For Orders Under 25 Fixtures
- 3 Day Quick Ship For Orders Under 15 Fixtures























contained in this document with all due care, KURTZON does not warrant or represent that the information is free from errors or omission. While the information is considered to be true and correct at the date of publication, changes in circumstances after the time of publication may impact on the accuracy of the information. The information may change without notice and KURTZON is not in any way liable for the accuracy of any information printed and stored or in any way interpreted or used.

**QUICK SHIP** 







## **ORDERING GUIDE**

Series	Material	Size	Row Qty.	Amber LED	Row Qty.	White LED	CCT/CRI	Voltage	Options	Quick Ship
EL-R				YLED590		LEDR				
Series	Material	Size	Light Source					Voltage	0-6	Quick Ship
			Row Qty.	Amber LED	Row Qty.	White LED	CCT/CRI	voitage	Options	Quick Snip
EL-R	White 430 SS Hsg. & Polished 304 SS Door	2x2 2' x 2' Housing	1	YLED590	1	LEDR	83 CRI:	120V	EM10 10W Integral LED EM (Specify Input Voltage)	5DQS (5-Day Quick Ship)
		5 LED Rows Max	2		2		<b>835</b> 3500K	277V	EM20 20W Remote LED EM (Specify Input Voltage)	3DQS (3-Day Quick Ship)
	4 White AL Hsg. & Polished 304 SS Door	OR	3		3		<b>840</b> 4000K	UNV	PxL Programmed to User Specified Lumen Value.	
		2x4 2' x 4' Housing	4						PxW Programmed to User Specified Wattage Value.	
	5 White AL Hsg. & White AL Door	5 LED Rows Max							10KV Parallel Surge Protection (One Supplied Per Circuit)	
									GG 1/8" Thick Grid Gasket (Provided Loose)	

Ordering Notes, If Applicable



## Cleanroom EL-R Amber Troffers-QS

2x2 and 2x4 Amber/White LED Recessed Luminaires

### **SPECIFICATIONS**

**HOUSING:** One piece, hole free, robotically seam welded housing has flattened knockouts for a superior seal. Housings are available in .040" 3003 Aluminum or 20Ga 430 Stainless Steel.

**DOOR FRAME:** Inset door frame made from welded channels regresses into the housing to allow the neoprene gasket to seal to the housing. Door frame is hinged by aircraft cables and secures to housing with captive stainless steel pan head screws. Available in .040" 3003 Powder coated Alum., 20Ga 304 Polished SS.

**GASKETS:** Closed cell 100% pure neoprene gasket with vulcanized corners making a one-piece oil and solvent resistant gasket system. GG option provides a loose 1/8" thick adhesive backed gasket intended to adhere to the top face of a suspended grid ceiling for grid profiles that do not already have gasket on them.

**OPTICS:** Standard P12 prismatic acrylic lens is provided with an inverted lens so the smooth side faces the room for easy cleaning. Other optics may be available, consult factory for more information or options not listed.

**LEDS:** Fixture available with Amber only or Amber & White LED's, each color will be supplied with its own driver for dual switching. Amber LED's provide a narrow 590nm spectrum for wavelength sensitive applications. White high efficiency LEDs are are commercially available & in a wide variety of CRI and CCT. All boards have Zhaga recognized hole patterns and come with a 5 year warranty.

**DRIVERS:** Standard Universal Voltage Class 2 drivers are 0-10v Dimmable to 1% and rated -20C (-4F). They come with at least 2.5Kv surge protection, have less than 10% THD at max load, Ballast Factor Greater than .95 and are programmable to match specific lumen or wattage requirements. Drivers with higher input voltage ratings are available, consult factory for driver specifications. (each color LED comes standard with its own driver)

REFLECTOR: Die formed metal with high reflectance white polyester powder coat finish. Typical reflectivity 92%.

**INSTALLATION RECESSED:** Suitable for recessed Non-IC installation into covered ceilings. Fixtures are supplied with .875" flattened knockouts for supply entry. Recessed housings have (4) swing out toggle arms that are used to draw the fixture in to the ceiling for hard lid installation without the need for a yoke hanger. The toggle arm adjuster bolts are accessible from the room side of the luminaire and the actual toggles can be used as means of establishing a seismic support for lay in ceiling installations. Confirm ceiling compatibility with dimension drawings below.

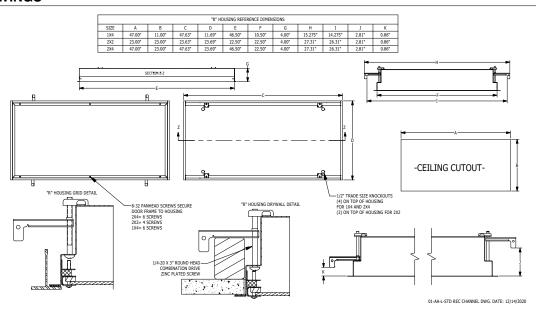
**FINISH:** Stainless steel door frames are satin polished. All other materials are provided with gloss high reflectance white polyester powdercoat with 1000hr salt spray test per ASTM B117.

**LISTINGS:** IP55 rated for dust and water ingress. ETL listed per UL\_1598 for wet locations. Chicago Plenum Rated. Certified ISO-14644-1 for class 5 through class 9 cleanspaces. Certified Fed Std 209E for Class 100 through Class 100,000 cleanspaces. NSF2 Listed for Non-Food & Splash Zones. Drivers and LEDs are covered by a 5 year warranty, the remaining fixture is covered by a 10 year warranty. This product is Buy American Act (B.A.A.) compliant.

**5-DAY QUICK SHIP POLICY:** Quantity restriction of 25 fixtures. Once PO is received by 12:00 PM CST, shipping will occur within 5 business days. Standard freight applies. Expedited shipping to be paid by customer.

**3-DAY QUICK SHIP POLICY:** Quantity restriction of 15 fixtures. Once PO is received by 12:00 PM CST, shipping will occur within 3 business days. Standard freight applies. Expedited shipping to be paid by customer.

#### PRODUCT DRAWINGS





# Cleanroom EL-R Amber Troffers-QS

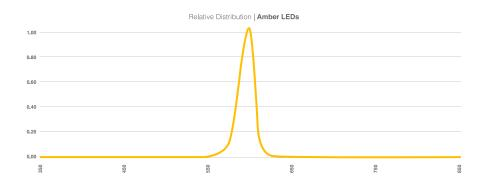
2x2 and 2x4 Amber/White LED Recessed Luminaires

### **ENERGY DATA**

CHANNEL-FGRS-AMBER LED TROFFER											
ENCLOSURE	LED SELECTION	DIMMING		83 CRI		5	90nm (AMBE	ER)	AMBIENT TEMP RATING		
SIZE			LUMENS	WATTS	EFFICACY	LUMENS	WATTS	EFFICACY	MINIMUM	MAXIMUM <sup>3</sup>	
2x2	1LEDR	0-10V 1%	1,630	15	109				-20°C (-4°F)	40°C (104°F)	
2x2	2LEDR	0-10V 1%	3,260	29	112	NA			-20°C (-4°F)	40°C (104°F)	
2x2	3LEDR	0-10V 1%	4,887	4,887 42 116						40°C (104°F)	
2X2	1YLED	0-10V 1%				1,168	22	53	-20°C (-4°F)	40°C (104°F)	
2X2	2YLED	0-10V 1%		NA		2,337	43	54	-20°C (-4°F)	40°C (104°F)	
2X2	3YLED	0-10V 1%		INA		3,505	65	54	-20°C (-4°F)	40°C (104°F)	
2X2	4YLED	0-10V 1%				4,673	86	54	-20°C (-4°F)	40°C (104°F)	
2X4	1LEDR	0-10V 1%	3,470	29	120				-20°C (-4°F)	40°C (104°F)	
2X4	2LEDR	0-10V 1%	6,942	55	126		NA		-20°C (-4°F)	40°C (104°F)	
2X4	3LEDR	0-10V 1%	10,412 83 125						-20°C (-4°F)	40°C (104°F)	
2X4	1YLED	0-10V 1%				2,482	44	56	-20°C (-4°F)	40°C (104°F)	
2X4	2YLED	0-10V 1%		NA		4,964	87	57	-20°C (-4°F)	40°C (104°F)	
2X4	3YLED	0-10V 1%		INM		7,446	130	57	-20°C (-4°F)	40°C (104°F)	
2X4	4YLED	0-10V 1%				9,928	173	57	-20°C (-4°F)	40°C (104°F)	

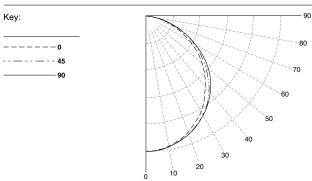
<sup>1</sup> DELIVERED LUMEN DATA IS EXTRAPOLATED FROM MEASURED DATA @25C WITH NO EXTRA OPTIONS, VARIANCES WILL OCCUR WHEN OTHER SELECTIONS ARE MADE

## **COLOR LED RELATIVE DISTRIBUTION**



### **PHOTOMETRICS**

### **P12 PRISMATIC**



<sup>2</sup> WATTAGE IS MEASURED WITH LED 840 SELECTION @ 120vAC AND Tambient = 25C. WATTAGES WILL VARY AND INCREASE WHEN ALTERNATE OPTIONS ARE SELECTED.

<sup>3</sup> MAX AMBIENT TEMP RATING, NON-IC INSTALLATON, TEMP RATING IS WITH NO OTHER OPTIONS SELECTED. WHITE LEDS ONLY SUITABLE FOR 40C AMBIENT